













Colours




ÁÁA (belling)



Black: BCC1100GTGB | Stainless Steel: BCC1100GTGSS





Features & Benefits

Huge 224L Capacity

Maximum capacity, endless results. Creating as much space as possible. Our combined 224L capacity ovens give you the versatility of cooking the largest roast and baking desserts for the masses, all at once.



Oven 1: 41L Compact Oven with Grill Perfect for efficiently cooking small meals, the compact oven combines a conventional oven with a multi-function grill.



Oven 2: 71L Multi-function Oven for Perfect Results With 13 settings to choose from including Fan and Conventional options, Pizza function, Grill settings and more; you can perfectly cook anything from pavlova to pastizzi with ease.



Oven 3: 71L Equiflow[™] Oven Features 5 essential settings: Equiflow™ Fan Forced Cooking, Slow Cook, Keep Warm, Bread Proving and Light.



Oven 4: 41L Slow Cook Oven

A dedicated Slow Cook Oven perfect for using your favourite cast iron dish to cook tender and tasty slow cooked meals. Also ideal to use as a plate warmer.



Gas-Through-Glass Cooktop with Wok Burner

Sleek EuroKera glass cooktop with 5 burners including a powerful 18mJ wok burner and cast iron pan supports for stability. A flame safety device fitted to each burner cuts off the gas supply should the flame ever go out.

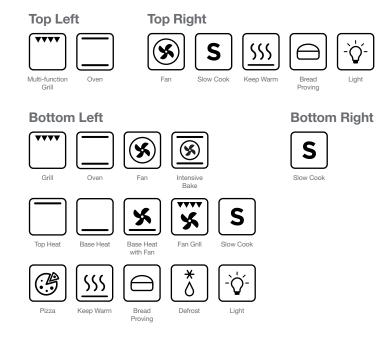



Additional Features

Includes removable double extending telescopic runners, a large easy to read white LED display and touch control screen, full width oven pans, premium knobs and rear wheels.



Functions





COOKTOP	
No. of burners	6
Fuel	Gas
GAS COOKTOP	
Centre Left (Mj/h)	Wok - 18.0
Front Centre Left (Mj/h)	Medium - 7.2
Rear Centre Left (Mj/h)	Small - 3.6
Front Centre Right (Mj/h)	Large - 10.8
Rear Centre Right (Mj/h)	Medium - 7.2
Centre Right (Mj/h)	Wok - 18.0
Cast iron pan supports	Yes
Automatic ignition	Yes
Flame safety device	Yes
Wok cradle	Yes
CAVITY 1	
Position	Top left
Function	Conventional oven and grill
ELECTRIC OVEN / GRILL	
Variable rate dual circuit electric grill	Yes
Conventional electric oven	Yes
CAVITY 1 FEATURES	
Oven capacity (litres)	41 (Gross) / 35 (Net)
Internal dimensions (mm)	470 (w) x 180 (h) x 430 (d)
Power (kW)	Oven (1.4) & Grill (1.7 / 2.7)
No. of shelves	1
No. of shelf positions	2
Full width oven pans with reversible trivet	1
Door opening	Drop-down
CAVITY 2	
Position	Bottom left
Function	Multi-function oven
ELECTRIC OVEN	
Variable rate electric grill	Yes
Conventional electric oven	Yes
Fanned electric oven	Yes
Defrost	Yes
Intensive bake (top, bottom & fan)	Yes
Top heat only	Yes
Base heat only	Yes
Base heat with fan	Yes
Grill with fan	Yes
Slow cook	Yes
Pizza	Yes
Keep warm	Yes
Bread proving	Yes

"The amperage noted is the assessed maximum demand as per Table C5 Maximum Demand – Domestic Cooking Appliances. This appliance needs to be installed by a licensed electrician who can assess the requirements of the appliance and provide installation advice applicable to the environment for which the appliance shall be installed in.

COOKCENTRE DELUXE BCC1100GTG

CAVITY 2 FEATURES	
Oven capacity (litres)	71 (Gross) / 60 (net)
Internal dimensions (mm)	470 (w) x 325 (h) x 395 (d)
Power (kW)	Oven (3.1) & Grill (1.7 / 2.7)
No. of shelves	2
No. of shelf positions	6
Full width oven pans with reversible trivet	1
Telescopic shelves	1x double extending, removable
Oven light	Yes
Programmable timer	Yes
Door opening	Side opening
CAVITY 3	
Position	Top right
Function	Fan forced oven
ELECTRIC OVEN	
Fanned electric oven	Yes
Slow cook	Yes
Keep warm	Yes
Bread proving	Yes
CAVITY 3 FEATURES	
Oven capacity (litres)	71 (Gross) / 64 (Net)
Internal dimensions (mm)	470 (w) x 350 (h) x 395 (d)
Power (kW)	2.0
No. of shelves	2
No. of shelf positions	6
Oven Light	Yes
Door opening	Side opening
CAVITY 4	Side opening
Position	Bottom right
Function	Slow cook oven
Fuel	Electric
CAVITY 4 FEATURES	Electric
	41 (Creece) / 41 (Net)
Oven capacity (litres)	41 (Gross) / 41 (Net)
Internal dimensions (mm)	470 (w) x 200 (h) x 430 (d)
Power (kW)	0.17
Door opening	Drop-down
TIMER	
Minute minder	Yes
Key lock feature	Yes
INSTALLATION	
Minimum gap required to fit appliance (mm)	1116 (10mm clearance each side)
Gas type	NG / ULPG (conversion kit included
Gas inlet type	1/2" BSP female
Gas inlet position	Rear right
Power supply	240V/415V single phase / 3 phase
Total electrical power load (kW)	8.125
Current rating (A)	25*
Total gas consumption NG (MJ/h)	64.8
LPG conversion kit included	Yes
DIMENSIONS (PRODUCT)	
Height x Width x Depth (mm)	900 - 930 x 1096 x 600

If this appliance is installed near vinyl wrapped surfaces, we strongly recommend using an installation kit available from the vinyl-wrap supplier. Belling cannot accept any responsibility for damage caused due to installation into cabinets with low temperature tolerances.

Additional accessories available - please see belling.com.au for more information